
The Official Newsletter of the



NUMBER 23 AUGUST 89



REGISTERED BY AUSTRALIA POST. PUBLICATION Nº WBG 1883



1988-89 Executive Committee

President

Geoff Barkla P.O. Box 115 KALAMUNDA 6076

09 293 4330

Secretary Treasurer

Milton Rundle 26 Norbury Crescent CITY BEACH 6015

W. 4253263 H. 3859559

Editor

Ivor Bridges 4 Grancy Avenue MUNDARING 6073

09 295 1867

Committee

John Shinnick 22 Shines Crescent BRUNSWICK_JUNCTION 6224

097 261020

Committee

Dick Morley 63 Spinaway Parade FALCON Via MANDURAH 6210

5343066

Committee

Brian Launer Unit 7 Busselton Gardens BUSSELTON 6280

523998

Property Officer

Digger Constant 10 Clearview Avenue Mt. Yokine 6060

09 349 7637

Committee

Mike Kenny 30 Heppingstone Road, BRUNSWICK JUNCTION 6224

097 261038

Committee

Gordon Ward 23 Hill Street, KELMSCOTT 6111

09 390 6418

Committee

Bob Malacari 9 Ghost Gum Road WILLETTON 6155

09 457 5503

Committee

John Lathwell 22 Mary Street LESMURDIE 6076

09 291 6280

Committee

Cyril Jones
6 Burt Court
DUNSBOROUGH 6281

097 553606

Membership Secretary

Keith Johnson 3 Barrisdale Road ARDROSS 6153

09 364 6082

Video Librarian

Keith Stout 18 High Peak Place LESMURDIE 6076

09 291 7682

FROM THE PRESIDENT'S WORKBENCH

So soon July is past and August is right here, another busy two months behind us. Late June a number of members journeyed to Pemberton for The Fine Woodworkers Exhibition (Milton's report is elsewhere in this issue). We had an interesting weekend enjoying the atmosphere and displays.

I was proud to note a number of our members taking part in demonstrations etc. Brian Launer and his team have carried out several shopping centre projects. Keith Stout and myself had an interesting time when we demonstrated to Kewdale High School's Manual Art Students for 5 periods. Gordon Ward knocked off work to carry bricks and demonstrated too for the final period. These are but just a few of our Association's activities that come to mind, that is apart from the regular group meetings with their own workshop demonstrations, guest speakers etc. We are a busy lot aren't we? Coming home from the Wanneroo Showgrounds and appreciating the fine weekend we had enjoyed, I was very conscious of the organisation and dedication of members and ladies who make our monthly association weekends run so smoothly, and now we have our "Chuck Wagon" It makes it easier too. Please make sure YOU get a nomination form filled in and signed AND POSTED to the Returning Officer for that person you want to see on the Management Committee, also of course for the President too. GEOFF.

INSURANCE COVER

In moving around I see many members carrying out demonstrations, this is commendable, but a word of caution, keep in mind that your Association insurance cover, both personal and or public risk, only applies IF you are operating under Association approved projects le Shopping Centre, Agricultural Show etc. You are not covered for any other activity le a Workshop conducted privately, any organisation other than our own Association. If in any doubt ring Secretary or myself. GEOFF.

ASSOCIATION CALENDAR 1989

DATE	VENUE	COMPETITION
August 19/20	Moora	Any "turned only" bowl up to 300mm and up to 100mm deep. (Open and Novice)
September 16/17	Loftus Community Centre cnr Loftus & Richmond Sts Leederville. (AGM 3pm Saturday)	1 pair goblets - min. 75mm high - max 150mm - no embellishments. (Open and Novice)
October 21/22	York Old Hospital Hostel	a honey pot including a dipper or spoon. No size restrictions. (Open and Novice).
November 18/19	Albany Vancouver Arts Centre	Vase (other than a bud vase). Minimum dimension 250mm maximum dimension 350mm. May be embellished. (Open and Novice).
December 9th only	Metropolitan	"Best article I have turned during the year".

ANNUAL GENERAL MEETING

Notice is given elsewhere in this Newsletter concerning the Agenda for the meeting. Any member who wisnes to discuss any other matter, is required on or before 15 August to give written notice of such matter, with a copy of the proposal resolution, to the Secretary. If any such notices are received, it will be necessary to give all members of the Association, a further notice concerning the Agenda for the Annual General Meeting.

WOODTURNERS ASSOCIATION OF WESTERN AUSTRALIA NOTICE OF ANNUAL GENERAL MEETING

In accordance with Clause 35 of the Constitution, notice is hereby given that the Annual General Meeting of the Association will be held in the Community Hall, Loftus Street, Leederville on Saturday, 16 September, 1989 commencing at 3pm.

The business of the meeting will be:

 The Confirmation of the Minutes of the AGM held in September, 1988 and of the Special General Meeting held in April, 1989.

2. The receipt and adoption of the Presidents (Committee) Report.

The receipt and adoption of the Auditors Report, and the annual accounts.

4. The report of the Returning Officer concerning:

the election of the President who shall hold office for a term expiring at the Annual General Meeting next following.

the election of 5 members to the Committee of Management.

5. The determination of the nomination fee.

6. The determination of the annual membership fee.

7. Special business relating to any notice of motion received by the Secretary on or before 15 August, 1989.

8. General Business.

M J Rundle Secretary

LIST OF MEMBERS

These lists have been printed in "location" order enabling members to find who is where in their area. 10 copies will be sent to each group. Members not belonging to groups can request one off the Editor which can be sent by mall if necessary.

WAWA MONTHLY WORKSHOP MEETINGS ARE OPEN TO ALL MEMBERS
Our monthly workshop meetings as a rule are on the third weekend of each
month and are open to ALL members and their spouses etc. to attend.

At these (usually all weekend) events we have demonstrations of various lathe turning specialities and other skills. Also during the weekend all members, especially new members have the opportunity for hands on instruction. Turned wood competition (as stated in Newsletter) judged by members. Two sections Open and Novice Items brought along for Show and Tell for comments or advice.

We have a door fee (registration) of \$2 per member and \$1 for spouses, this is to help cover weekend costs, le tea and coffee etc. plus rent for the venue.

Usually Saturday evening is a social time and we have an evening meal to which everyone takes the main course and a smorgasbord is had by all - hot dishes where facilities are available to reheat, otherwise a cold collation.

Times are: Saturday 9am to 9pm & Sunday 9am to 3pm.

Bring your own lunches, tea and coffee provided. Morning and afternoon tea made possible by members bringing along plates of cake or biscuits. Everyone is welcome. See you there!. JOHN LATHWELL.

ASSOCIATION WEEKEND 19-20 AUGUST

Moora Senior High School, Ranfurly Street, Moora (096)511077

Demonstrations

Keith Johnson - Repairing faults in turning

Ron Goodson - Woodcarving, background punching

Keith McQueen - Off Set Turning Gordon Ward - Wood Carving

Barry Heard - Photography & glass cutting

Guest Speaker

Viv Read - Planting trees for rehabilitation of environment. Recreation of the landscape and value from tree grown.

Competition

(Turned only) Bowl UP TO 12" (300mm) diameter and UP TO 4" (100mm) high.

Both Open and Novice section

Needed for the Show & Tell, also name the wood competitions.

Accommodation

St James Residential College, Edgar Lewis Place, Moora. Dormitory accommodation is available, plus meals for \$40 per head for the whole weekend.

Accommodation Only \$5 per night Meals Only \$30 per weekend.

Bring own pillows, blankets, sheets or sleeping bags.

Menu

Friday evening 5.30-7.00 Curry & Rice or Brown Stew, vegetables and salad, Fruit Sponge and Custard.

Supper - Coffee, Tea, Milo & Biscults

Saturday Breakfast 8am. Fruit Juice, Cereals, Sliced Meats, Spreads.

Lunch 12.30 Meat Ple, Mashed Potatoes, Peas.

Dinner 6.00pm Mixed Grill, Salads, B/B Fruit Salad.

Supper Coffee, Tea, Milo, Biscuits and Cheese.

Sunday Breakfast 8am Fruit julce, Pikelets, Toast and Spreads.

Lunch Cold Meats, Salads, B/B Tea/Coffee.

Tea and Coffee available between meals.

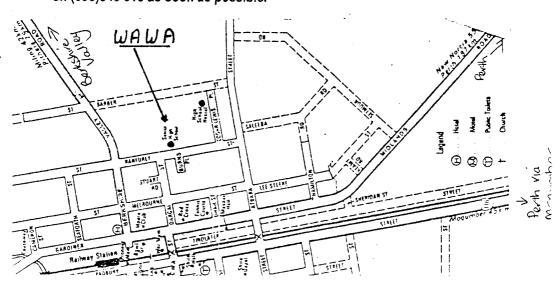
Alternate Accommodation - Drovers Inn, 511 108. Moora Hotel 511 177, Moora Motel 511 247, Caravan Park 511 524.

For Our Ladies

Stan Gaston has arranged bus tour of Berkshire Volley Folk Museum for 2pm Saturday at the cost of \$1.50. This building will be especially opened for us.

Bookings for Accommodation

For those who have not already booked accommodation contact Stan Gaston on (096)543 018 as soon as possible.



ANNUAL GENERAL MEETING SEPTEMBER 16/17

Loftus Community Centre, Leederville. AGM 3.00pm sharp.

Activities

Pyrography. Long stem gobiets. Oval turning. Bowl lathe demonstrating variable speed system.

Saturday Evening

Quiz game. Singalong and other items.

Competitions

1 pair of gobiets 75mm minimum height, 150mm maximum height open and novice sections.

Perpetual Trophy

The best thing turned this year. Show and Tell table.

Evening Meai - Casserole.

Further Information - Colin Kleinig 295 3103(h) 274 5655

WEEKEND WORKSHOP 17/18 JUNE

Turners and non turners were welcomed by Nell Basden, Convenor of North of the River Group at the Wanneroo Showground. A variety of demonstrations were put on as well as hands on. The Pedestal Competition attracted quite a number of entries with the results being:

OPEN 1st Keith Johnson, 2nd Ken Rex, 3rd Bill Bottman.

NOVICE 1st Len Nicholis, 2nd John Lauridsed, 3rd Neil Basden.

Ladies Choice going to Len Nicholls and wood guessing competition to Viv Paust.

Door prize to Gordon Hunter. The Show and Tell was ably conducted by Dig Constant. Nell wishes to thank all helpers and demonstrators who helped make this weekend a success. Something completely new to us was the demonstration by Viv Paust on Doughnut turning for those that didn't attend the meeting, what pictures are conjured up by the title? Viv willingly illustrated this item for printing.

The members gave a vote of thanks to all the ladles who took part in the "knit in", over 80 8" squares were completed which will be sewn into a blanket for the needy. The evening was rounded off with a talk by Mike Lyn on the very exacting hobby of Model Steam Locomotive making. Mike's information was that it would take in excess of 8 months, continuous work to complete one scale model, gratefully we get quicker results from woodturning.

\$10 COMPETITION RESULTS FOR JUNE & JULY

WANNEROO - 2 BOWLS IN ONE COMPETITION

Red Bowl

Dark coloured bowl

1. Salmon Gum Burl

1. Gimlet Burl

2. Rustins Danish Oil

2. Rustins Danish Oil

3. Agricultural Area

3.Agricultural Area

& Eastern Goldfields & Eastern Goldfields

Winner VIV PAUST.

Bowl turner Keith Stout -- who else !

STONEVILLE

Won again by Viv Paust !

1. Mallee Root Bowl

2. Beeswax

3. Wheat Belt Area

Congratulations to Viv for naming again a very difficult item. Which was turned by John Lauridsen of Lesmurdie, thanks John.

Well all you other fellas-try your luck next time.

By the way, more W.A. native tree items required for our \$10 Competition ... contact John Lathwell.

W.A.W.A. Logo printing — Aprons & Shirts etc, at-A.G.M. in September take this opportunity on Sunday morning after morning tea—see John Lathwell.

CANDLESTICKS

Wooden candlesticks are being offered for sale at our shopping centre events that do not have the required metal cup insert where the candle sits, this is ILLEGAL. Candles burning down to bare wood have been known to start fires. The insert can be bought quite cheaply at your local woodturning supplier.

JULY 15/16, 1989 WORKSHOP

Held at the "Westrek" Centre in Stoneville. 72 members and 49 assistants attended.

The Competition

Any article made from timber 75mmx75mm.

Open Section

8 entries. 1st Keith Seaman, 2nd Keith Johnson, 3rd John Shinnick.

Novice Section

6 entries. 1st John Lauridsen, 2nd Neil Basden, 3rd 85 years young Bert McDonough. I would like to make special mention of the excellent work done by the winners in the novice section. Congratulations to you.

Ladles Choice Kelth Seaman.

Door Prize Kelth Scott.

Guess The Wood Competition Congratulations to Viv Paust on his second win in this section.

Show and Tell Conducted by Brian Adams. We did not have many entries here. Come on chaps, bring them in.

There were Hands On demonstrations, Forums on various lathes and competition judging. Thanks go to Ern Margetts for bringing along the Irish tape "Write it Down" by Hal Roach to listen to while enjoying our evening casserole meal.

ORBITUARY

The Northern Suburbs group recently lost two of its members. Mr Campbell Pirle who passed away suddenly on 6 June, 1989 and Mr Arthur Metcaife who passed away on 3 May, 1989. We express our sympathy to their wives and families. Nell Basden.

Jim McMullen

Hope you mend quickly Jim and get back to turning. One comment I heard was that if your tool had been really sharp you would have cut your hand off, good try anyway. All the best.

Ken Rex

Poor old Ken laying in bed longing for the smell of camphor laurel or sandlewood, and all he gets is the smell of antiseptic. Get fit soon and back to your mates.

Insurance - Theft of Tools

The Northern Group advised the committee that their group premises had been broken into and chisels stolen to the value of \$167. To ensure that Group property is covered by insurance, complete lists should be sent to Association Secretary and Property Officer as purchases are made.

FOR SALE

- 1 Router-Lathe on wooden stand (new)
- 1 Tough Talistock off 1981 model
- 1 4" Vice
- 1 Wagna Spray Gun model W180N plus accessories in metal case

Prices on request - 09 535 7085. J Kellow, 6 Radiata Street, Riverview, Mandurah.

Wood Shaper \$400. Contact Mrs Metcalf 445 3768.

WOODTURNING CLASSES

The Melville City Council are once again starting classes for woodturners at the Palmyra Recreation Centre, corner Murray Road and Canning Highway, commencing on Monday, 31 July, 1989.

The City Council, through the agency of the Centre Manager will organise and control the classes, but the Melville Group of WAWA will be supplying voluntary instructors as part of the Group's community service and WAWA's Charter to foster the craft of wood turning. All enquiries regarding costs, times etc. are to be directed to the Centre Manager, Mr Perry Mack on 339 7415.

BRIEF EXPLANATION TO HELP YOU JUDGE CONSTRUCTIVELY

DESIGN

This is how you feel about the article - consider line, balance, form, function, colour and texture. It is the aesthetic appeal.

TURNING

Self explanatory! Cleanness of cut, sharpness of corners, roundness of beads and coves, continuity of line and finish of bases.

ORIGINALITY/INGENUITY

Have you seen the same thing or similar before? Have you seen this tackled this way before?

SELECTION OF TIMBER

Does the timber suit the design or function of the object?

FINISHING

Surface preparation prior to polishing. (Can you see turning marks or sanding lines?)

POLISHING

Should include smoothness of finish (no brush marks or orange peell) Sultability of finish.

WOODTURNERS ASSOCIATION OF WESTERN AUSTRALIA

COMPETITION SCORE SHEET

ENTRY NO.	***						
DESIGN	3.0		 		-	 ,	
TURNING	20			! !			
ORIGINALITY/ INGENUITY	15						
SELECTION OF TIMBER	5					 	
FINISHING	10						
POLISHING	10						
DEGREE OF DIFFICULTY	10	!	1				
TOTAL MARKS							

For The Novice Turner

LATHE SAFETY

- 1. Make sure timber is fixed firmly between centres or well secured to the face plate.
- 2. Keep tool rest adjusted close to the work and at correct keight
- 3. Keep tools sharp
- 4. Use a face shield also respirator or other filter when necessary. A fan to blow $m{d}$ ust and shavings away from the operator is good and desirable
- $m{\hbar}$ 5. Onlookers must not be allowed to stand directly in line with moving work
 - 6. Make sure the work is well illuminated
 - 7. Always turn large or unbalanced pieces of timber at slower speeds
 - 8. Do not wear loose or floppy clothing that can catch in spinning work. Make sure long hair is tucked in or restrained by a hair net
 - 9. Face plate work can often be given extra support from the tail stock centre
- 10. Switch the lathe off before adjusting the tool rest or changing lathe speeds
- 11. Use care and sharp tools to do the work not brute force
- 12. Take notice of your instructors advice on safety and care both for others and yourself
- 13. If you are turning for a hobby or pleasure you can afford extra time on the job
- 14. Turning as a profession you must learn to do the job well and fast, so different methods may be more profitable Happy hours of safe turning Keith Stout.

To The Best

Yes, it can happen to the best of them. One of our most experienced turners, contacted some spindle turning with his skew chisel, before his tool was on the rest. He is now nursing a very badly cut hand so remember tool rest first.

Secretary

3

Please note our very hard working Secretary Milton is on duty in the Kalgoorlie Boulder Shire Office for some 6 weeks. We will certainly miss him. Come back soon old son. Ring me if I can help I will Geoff.

Thanks John

John Shinnick, one of our founder members and long serving committeemen, is not seeking re-election at this year's AGM. John has given his all to our Association. He is a WAWA man, who has been steadfast in holding our Association together to everyones benefit. Any member can go to the Bunbury area and feel as much at home as he would be in his own Group thanks to John. John says he is going to try and catch up with turners he has taught. While they have gone ahead, he is still going over old ground with new chums. It has been a case of give give give. Thank you and good luck John.

FINE WOODWORK ASSOCIATION - SEMINAR - PEMBERTON 24 - 25 JULY, 1989

Woodies from many parts of Western Australia descended on Pemberton for this Fine Woodwork Seminar. The function was held in the new Recreation Centre building and this was a marvellous facility for such a workshop. It would be an ideal headquarters for the Association but the cost would be in the order of a couple of million dollars.

The members of the Fine Woodwork Association had a great display of work - they appear to have many fine artisans and the work on display was a credit to them. They have some Woodturner members and of course their work was of particular interest to the members of the Woodturners Association who visited Pemberton over than weekend. I am not sure just how many members did attend but it was in the order of 20 so that was very pleasing to Peter Kavasky, one of our members who is also the President of the Fine Woodwork Association.

Of particular interest to Woodturners would have been the lathe that was constructed by Dean Malcolm of Denmark. Bunnings mill which is just on the other side of the road had dropped off a sawn piece of timber about 3 metres long and a metre and a half high and about a metre thick. Dean had an electric motor, a couple of shafts with bearings and pulleys and he cut into the end of this log a bolted on the appropriate appliances to make up a lathe. He then got another log about 800mm thick and a metre and a half high and attacked this with his chain saw to make a tool rest. He then proceeded to turn a bowl out of sheoak and having turned the outside by using the hot melt glue method then proceeded to turn the inside. It was a commendable effort.

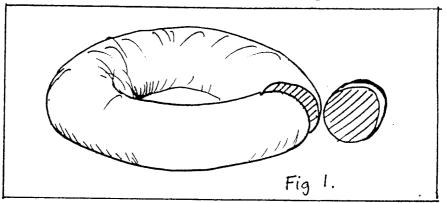
There was also a chainsaw mill demonstration by one of their members. I was talking to him for quite some time and realised he was quite an accomplished chainsaw operator but I am sure that at the end of his day's work when he had sawn several quite large planks of jarrah suitable for single slab table tops that he would much rather somebody else had been on the end of the saw. He really looked as if he had done a day's work. All in all it was a very enjoyable weekend and one which did much to cement the relationships between the Woodturners Association and this kindred organisation.

"DOUGHNUT" TURNING

by Viv Paust

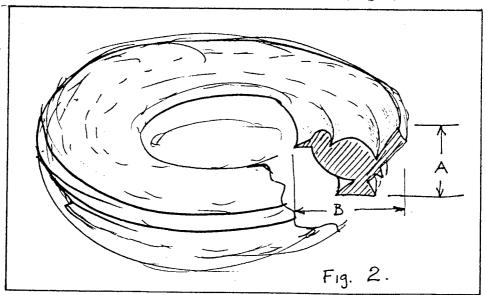
My small demonstration at the Wanneroo weekend created enough interest for me to pen a few notes.

The principle is simple and is not original. Simply put, if you cut a slice out of a doughnut you get a disc like a 20 cent piece (fig 1). Obviously, if you continue slicing you will have lots of discs and no more doughnut!



On your lathe you can turn very complex doughnuts which, when sectioned can make parts for jewellery, toys and so on.

Let's go through the steps in making some little toy birds. In other words we will make a doughnut with the cross-sectional shape like the profile of a bird (fig 2).



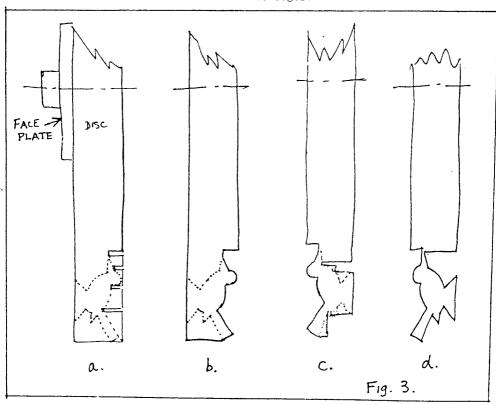
This may seem to be a mere novelty but really it opens up many possibilities. One of the world's famous woodturners, Stephen Hogbin has explored this way of thinking to great depths.

Have fun!

DOUGHNUT TURNING CONTINUED

- Step 1 Mount as large a disc as you like on a faceplate in such a way that after you have shaped one side you can turn it over to shape the other side and still have it accurately centred.
- Step 2 True the disc and use a thin parting tool to locate important points in the final profile (fig 3a). I step distances from the centre with dividers and put a mark on my parting chisel as a depth gauge.
- Step 3 Turn out the waste (often a template will help) and sand this side (fig 3b).
- Step 4 Put a few pieces of masking tape from the bird's head to the blank disc as a precaution for later parting off.
- Step 5 Turn the disc over on the face place.
- Step 6 Use a parting tool to locate important points (fig 3c).
- Step 7 Turn to shape as in fig 3d. It may be advisable to use calipers to help in determining how accurate you are.
- Step 8 Sand and complete the parting off.
- Step 9 Bandsaw into individual "birds".

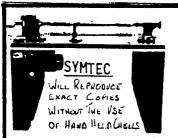
The sides of the shapes can now be sanded and I usually tumble them in a fine dry sand in a hexagonal tumbler for a few minutes to remove the arris edges.



Hamersley Hardware & Wood Turning Tools Supplies

P+N WOODTURNING TOOLS

75 Eglinton Crescent Hamersley 6022 Arthur Panos or Ann Panos 448 1667 alhrs.



STOCKISTS: TOUGH, DURDEN, WOODFAST, OF T-GEM, SAMCO, BROOKLYN LATHES W.A. AGENT FOR THE UNIQUE SYMTEC LATHE

SANDERS, BANDSAWS, COMBINATIONS SORBY CHISELS. SAW SHARPENING



HÜGH W. BROWN (AUSTRALIA)

1301 ALBANY HIGHWAY CANNINGTON: PH. 458 4488

OPEN
SATURDAY MORNING



W.A.'s 3

WOODTURNING CENTRES



ALL YOUR NEEDS FOR:

LEISURE ACTIVITIES WITH WOOD

WOOD LATHES: Tough, Woodfast, Teknatool, Durden, Vicmark WE HAVE:

THE EQUIPMENT AND ASSOCIATED CRAFT ACCESSORIES CHISELS, BOOKS, VHS TAPES AND CAN ORGANISE YOUR LESSONS

CROSS ELECTRICAL SUPPLIES UNIT 2, 8 PITT WAY, BOORAGOON

TELEPHONE (09) 330 3137

90 BLAIR STREET, BUNBURY

TELEPHONE (097) 21 5858

THE WOODWORKING CENTRE
14 STANHOPE GARDENS, MIDLAND

TELEPHONE (09) 274 5655

NORTHERN MACHINERY PTY. LTD., Unit 5, 136 Balcatta Road, Balcatta, 6021. PHONE 344 5884 Contact: JOHN RAYNER & GREG SOLIN Woodworking Machinery & Accessories Woodturning & Woodcarving Supplies Router Cutters, Saw Blades, Drift Bits Air Compressors, Air Line Fittings Flexovit Abrasives your local NORTHERN MACHINERY OR VIOO

POWER TOOLS and MACHINERY SALES

(Incorporated in W.A.)

13 BEECHBORO ROAD, BAYSWATER 6053 Telephone: 272 3844 Fax: 272 8959



WOOD LATHES
WOODWORKING
TOOLS &
EQUIPMENT

LOCAL GROUPS WHERE & WHEN THEY MEET

Kenwick 1st and 3rd Wednesday 390 6418 - 398 3910

Mundaring Fridays 295 1867 - 295 4486

Busselton 1st and 3rd Tuesday (097)523978 - (097)553606 Bunbury 1st Wednesday, 3rd Friday (097) 261 020

Bunbury 1st Wednesday, 3rd Friday (097) 261 020 Girrawheen 2nd Wednesday, 349 1082 - 448 3384 Midvale 1st Friday, 291 7682 - 291 6280 - 293 4330


Melville 4th Thursday, 330 5565 - 341 3235

Mandurah Alternate Tuesdays 535 1130- 535 3980- 535 2755



Discount Prices
FOR CLUB MEMBERS

Bassendean
Lawnmower &
Chainsaw Centre
95-97 Old Perth Rd., Bassendean
Phone 279 3668



WILLETTON HARDWARE 3/9 Augusta Street

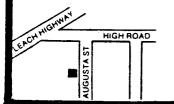
3/9 Augusta Street, Willetton, W.A. 6155

Sorby Tools

WOODTURNING ACCESSORIES

Quality finishes

LATHES.



General Hardware
Paint Supplies

PHIL KNOWLES

WOODFAST

Screw Spigot Chucks
Screw Cup Chucks

#UPER CHUCK KITS



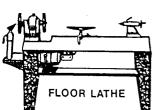






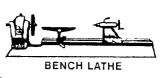


The Ultimate in Professional Wood Turning Lathes



2 MODELS ILLUSTRATED HEAVY IRON CASTINGS FOUR SPEEDS-V BELT OUTBOARD TURNING 36" BETWEEN CENTRES 6" SWING

ACCESSORIES AVAILABLE



Manufactured by F.& R.TOUGHE

Ironfounders, Engineers & Toolmakers
BELMONT, WESTERN AUSTRALIA

POSTAGE

SS9
MR W.L. NICHOLLS
600 PRESTON POINT RD
EAST FREMANTLE
W.A. 6158

RETURN ADDRESS: 4 Grancy Avenue, Mundaring, 5073

REGISTERED BY AUSTRALIA POST. PUB. CATION Nº WBG1883